
Watercolour Landscapes for the Absolute Beginner: A Comprehensive Guide to Getting Started

Watercolour painting is a beautiful and versatile medium that can be used to create stunning landscapes. If you're new to watercolour painting, don't worry – it's easier than you think to get started. In this comprehensive guide, we'll walk you through everything you need to know, from choosing the right supplies to creating your first masterpiece.

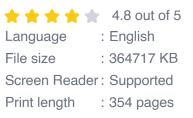
Choosing the Right Supplies

The first step to getting started with watercolour painting is to choose the right supplies. Here's what you'll need:



Watercolour Landscapes for the Absolute Beginner

(Absolute Beginner Art) by Matthew Palmer





 Watercolour paints: Watercolour paints come in a variety of forms, including tubes, pans, and sticks. For beginners, pans are a good option because they're easy to use and portable.

- Watercolour paper: Watercolour paper is specially designed to absorb water and paint without buckling or warping. It comes in a variety of weights and textures, so choose a paper that's right for your needs.
- Brushes: Watercolour brushes are made from a variety of materials, including natural hair (such as sable) and synthetic fibres. For beginners, a basic set of brushes in different sizes will suffice.
- Palette: A palette is a surface on which you can mix your paints. It can be made from a variety of materials, such as plastic, ceramic, or wood.
- Cups or jars for water: You'll need at least two cups or jars for water
 one for clean water and one for rinsing your brushes.
- Rags or paper towels: Rags or paper towels are used to blot excess water from your paintings and to clean your brushes.

Getting Started

Once you have your supplies, you're ready to start painting! Here are a few tips to get you started:

- Start with a light sketch. Before you start painting, it's helpful to sketch out your composition lightly in pencil. This will help you to plan your painting and to avoid making mistakes.
- Wet your paper. Before you start painting, wet your paper with clean water. This will help the paint to flow more easily and to create a more even wash.
- Load your brush with paint. Dip your brush into your paint and then lightly tap it on your palette to remove any excess paint.

- Apply the paint to your paper. Use your brush to apply the paint to your paper in thin, even strokes. Don't worry about making mistakes – you can always go back and fix them later.
- Let the paint dry. Once you've applied the paint, let it dry completely before moving on to the next step.
- Build up layers of colour. To create depth and richness in your painting, you can build up layers of colour by applying multiple coats of paint. Let each layer dry completely before applying the next.
- Add details. Once you're happy with the overall composition of your painting, you can add details using a fine brush. This could include things like trees, flowers, or buildings.

Troubleshooting

Here are a few troubleshooting tips to help you avoid common problems when painting with watercolours:


- My paint is too watery. If your paint is too watery, it will be difficult to control and it may not adhere to the paper properly. Add more paint to your brush and try again.
- My paint is too thick. If your paint is too thick, it will be difficult to apply evenly and it may crack as it dries. Add more water to your paint and try again.
- My paper is buckling or warping. If your paper is buckling or warping, it means that it's too wet. Let the paper dry for a few minutes before continuing to paint.

 My paint is bleeding into other areas of my painting. If your paint is bleeding into other areas of your painting, it means that the paper is too wet. Let the paper dry for a few minutes before continuing to paint.

Inspiration

If you're looking for inspiration for your watercolour landscapes, there are many resources available online and in libraries. You can find books, magazines, and websites that feature beautiful watercolour paintings from all over the world. You can also find online tutorials and classes that can help you to learn new techniques and improve your skills.


Watercolour painting is a beautiful and rewarding hobby that can be enjoyed by people of all ages and skill levels. If you're new to watercolour painting, don't be afraid to experiment and to make mistakes. With a little practice, you'll be able to create stunning watercolour landscapes that you'll be proud of.



Print length




: 354 pages



The View From My Ordinary Resilient Disabled Body

In a world where normalcy is often defined by narrow and exclusionary standards, I stand as a testament to the boundless diversity and resilience of the...



The Rise of the Jain Two: A Monument to Naval Supremacy

In the vast expanse of the world's oceans, where the ebb and flow of tides dictate the rhythm of nations, a new era of maritime dominance is on...