### **Essential Effects: Water, Fire, Wind, and More**



**Essential Effects: Water, Fire, Wind, and More** 

by Tom Hoffmann

Print lenath

★★★★★ 4.2 out of 5
Language : English
File size : 80523 KB
Text-to-Speech : Enabled
Screen Reader : Supported
Enhanced typesetting : Enabled
Word Wise : Enabled



: 312 pages

#### Water

Water is one of the most versatile elements on Earth. It can be calm and serene, or it can be powerful and destructive. In photography and videography, water can be used to create a wide range of effects, from gentle ripples to crashing waves.

One of the most common ways to use water in photography is to create reflections. Reflections can be used to create a sense of depth and space, and they can also be used to add a touch of beauty and elegance to a scene. To create a reflection, simply position your camera so that it is facing a body of water. The closer you are to the water, the more pronounced the reflection will be.

Another popular way to use water in photography is to capture motion. Motion can be used to create a sense of energy and excitement, and it can also be used to add a touch of drama to a scene. To capture motion, simply set your camera to a slow shutter speed. The slower the shutter speed, the more motion will be captured in your image.

Water can also be used to create a variety of other effects, such as mist, fog, and rain. Mist and fog can be used to create a sense of mystery and atmosphere, while rain can be used to add a touch of drama and emotion to a scene. To create mist or fog, simply spray water into the air with a spray bottle. To create rain, simply hold a water hose over your camera and let the water fall.

#### **Fire**

Fire is another powerful element that can be used to create stunning visual effects in photography and videography. Fire can be used to create warmth, passion, and excitement, and it can also be used to add a touch of danger and intrigue to a scene.


One of the most common ways to use fire in photography is to capture flames. Flames can be used to create a sense of movement and energy, and they can also be used to add a touch of beauty and drama to a scene. To capture flames, simply set your camera to a fast shutter speed. The faster the shutter speed, the sharper the flames will be in your image.

Another popular way to use fire in photography is to create smoke. Smoke can be used to create a sense of mystery and atmosphere, and it can also be used to add a touch of drama and emotion to a scene. To create smoke, simply burn a piece of paper or wood in a safe location. Once the smoke has started to rise, you can move your camera into position and capture the image.

Fire can also be used to create a variety of other effects, such as sparks, embers, and glow. Sparks and embers can be used to add a touch of excitement and energy to a scene, while glow can be used to create a sense of warmth and intimacy. To create sparks or embers, simply strike a match or flint and steel. To create glow, simply place a candle or other light source in a dark room.

#### Wind

Wind is a powerful force that can be used to create a wide range of effects in photography and videography. Wind can be used to create movement, drama, and even a sense of mystery.



### **Essential Effects: Water, Fire, Wind, and More**


by Tom Hoffmann

Print length

★★★★★ 4.2 out of 5
Language : English
File size : 80523 KB
Text-to-Speech : Enabled
Screen Reader : Supported
Enhanced typesetting: Enabled
Word Wise : Enabled




: 312 pages



## The View From My Ordinary Resilient Disabled Body

In a world where normalcy is often defined by narrow and exclusionary standards, I stand as a testament to the boundless diversity and resilience of the...



# The Rise of the Jain Two: A Monument to Naval Supremacy

In the vast expanse of the world's oceans, where the ebb and flow of tides dictate the rhythm of nations, a new era of maritime dominance is on...