Draw a Girl in 20 Summer Outfits: A Comprehensive Guide for Fashion Illustration

- Pencil
- Eraser
- Drawing paper
- Colored pencils or markers (optional)

Start by sketching the basic body shape of the girl. This can be done with simple lines and circles.

Next, sketch the head and hair. The head should be slightly tilted to the side. The hair can be any style you like, but keep it simple so that you can focus on the outfit.

Now it's time to draw the outfit. Start by sketching the basic shape of the top and bottom. Then, add details such as sleeves, ruffles, and buttons.



Draw 1 Girl in 20 Outfits - Summer: Learn how to draw fashion design for kids drawing guide (Draw 1 in 20

Book 5) by Mei Yu

★★★★★ 4.6 out of 5
Language : English
File size : 5742 KB
Screen Reader : Supported
Print length : 89 pages
Lending : Enabled



Once the outfit is drawn, you can add color and details. Use colored pencils or markers to fill in the colors and add patterns. You can also add details such as jewelry, shoes, and accessories.

Finally, add a background to your illustration. This can be as simple as a solid color or a more elaborate scene.

Here are 20 summer outfit ideas to get you started:


- 1. **Sundress:** A flowing sundress is a classic summer staple. You can draw it in a variety of colors and patterns.
- 2. **Romper:** A romper is a one-piece outfit that is perfect for warm weather. You can draw it in a variety of styles, from short and flirty to long and flowy.
- 3. **Crop Top and Shorts:** A crop top and shorts is a cool and comfortable outfit for summer. You can mix and match different tops and bottoms to create your own unique look.
- 4. **Tank Top and Skirt:** A tank top and skirt is another great summer outfit option. You can dress it up or down with different accessories.
- 5. **Maxi Dress:** A maxi dress is a long, flowing dress that is perfect for summer evenings. You can draw it in a variety of colors and patterns.
- 6. **Kimono:** A kimono is a lightweight jacket that can be worn over a dress, tank top, or shorts. It's a great way to add a touch of style to your summer outfit.

- 7. **Bikini:** A bikini is a must-have for summer. You can draw it in a variety of styles, from simple to elaborate.
- 8. **One-Piece Swimsuit:** A one-piece swimsuit is a great option for swimming and sunbathing. You can draw it in a variety of colors and patterns.
- 9. **Cover-Up:** A cover-up is a lightweight garment that you can wear over your swimsuit. It's a great way to protect your skin from the sun.
- 10. **Shorts and Tee Shirt:** A pair of shorts and a tee shirt is a classic summer outfit that is always in style. You can dress it up or down with different accessories.
- 11. **Jeans and Tank Top:** A pair of jeans and a tank top is another great summer outfit option. You can add a jacket or cardigan if it gets chilly.
- 12. **Skirt and Crop Top:** A skirt and crop top is a cute and summery outfit. You can mix and match different skirts and tops to create your own unique look.
- 13. **Dress and Cardigan:** A dress and cardigan is a versatile outfit that can be worn for a variety of occasions. You can dress it up or down with different accessories.
- 14. **Overalls:** Overalls are a fun and funky summer outfit. You can wear them with a tank top or tee shirt underneath.
- 15. **Jumpsuit:** A jumpsuit is a one-piece outfit that is perfect for summer. You can draw it in a variety of styles, from short and flirty to long and flowy.
- 16. **Romper:** A romper is a one-piece outfit that is perfect for warm weather. You can draw it in a variety of styles, from short and flirty to

long and flowy.

- 17. **Two-Piece Swimsuit:** A two-piece swimsuit is a great option for swimming and sunbathing. You can mix and match different tops and bottoms to create your own unique look.
- 18. **Cut-Off Shorts:** Cut-off shorts are a cool and comfortable option for summer. You can wear them with a tank top or tee shirt.
- 19. **Midi Skirt:** A midi skirt is a versatile skirt that can be worn for a variety of occasions. You can dress it up or down with different accessories.
- 20. **Maxi Dress:** A maxi dress is a long, flowy dress that is perfect for summer evenings. You can draw it in a variety of colors and patterns.

Drawing a girl in a summer outfit is a great way to practice your fashion illustration skills. With a little practice, you'll be able to create beautiful and stylish illustrations that capture the essence of the season. So grab your pencils and start sketching!




Draw 1 Girl in 20 Outfits - Summer: Learn how to draw fashion design for kids drawing guide (Draw 1 in 20

Book 5) by Mei Yu


★★★★★ 4.6 out of 5
Language : English
File size : 5742 KB
Screen Reader : Supported
Print length : 89 pages
Lending : Enabled





The View From My Ordinary Resilient Disabled Body

In a world where normalcy is often defined by narrow and exclusionary standards, I stand as a testament to the boundless diversity and resilience of the...



The Rise of the Jain Two: A Monument to Naval Supremacy

In the vast expanse of the world's oceans, where the ebb and flow of tides dictate the rhythm of nations, a new era of maritime dominance is on...